IGS-9042GP



Industrial 6-port managed Gigabit Ethernet switch with 4x10/100/1000Base-T(X) and 2x100/1000Base-X, SFP socket

ORina

P

C E FC

Features

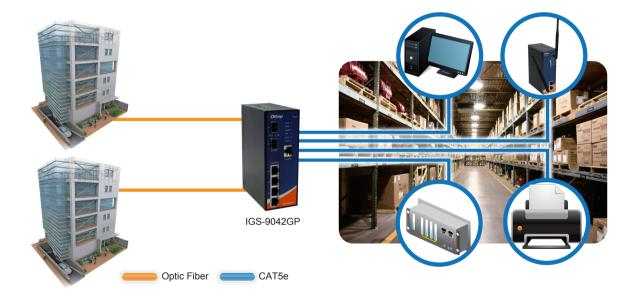
- Support **O-Ring** (recovery time < 30ms over 250 units of connection) and MSTP(RSTP/ STP compatible) for Ethernet Redundancy
- **Open-Ring** support the other vendor's ring technology in open architecture
- **O-Chain** allow multiple redundant network rings
- Support standard IEC 62439-2 MRP*NOTE (Media Redundancy Protocol) function
- Supports IEEE 1588v2 clock synchronization
- Supports IPV6 new internet protocol version
- Supports Modbus TCP protocol
- Supports IEEE 802.3az Energy-Efficient Ethernet technology
- Provided HTTPS/SSH protocol to enhance network security
- Supports SMTP client and NTP client
- Supports IP-based bandwidth management
- Supports application-based QoS management
- Supports Device Binding security function
- Supports DOS/DDOS auto prevention
- IGMP v2/v3 (IGMP snooping support) for filtering multicast traffic
- Supports SNMP v1/v2c/v3 & RMON & 802.1Q VLAN Network Management
- Supports ACL, TACACS+ and 802.1x User Authentication for security
- Supports 9.6K Bytes Jumbo Frame
- Multiple notification for warning of unexpected event
- Web-based ,Telnet, Console (CLI), and Windows utility (**Open-Vision**) configuration
- Support **DBU-01** data backup unit device for quickly backup/restore configuration
- Supports LLDP Protocol
- Rigid IP-30 housing design
- DIN-Rail and wall mounting enabled

Introduction

IGS-9042GP is managed redundant ring Ethernet switches with 4x10/100/1000Base-T(X) ports and 2x100/1000Base-X SFP ports. The switch support Ethernet Redundancy protocol, **O-Ring** (recovery time < 30ms over 250 units of connection) and MSTP (RSTP/STP compatible) can protect your mission-critical applications from network interruptions or temporary malfunctions with its fast recovery technology. And support wide operating temperature from -40 °C to 75 °C. IGS-9042GP can also be managed centralized and convenient by Open-Vision, Except the Web-based interface, Telnet and console (CLI) configuration. Therefore, these switches is one of the most reliable choice for highly-managed and Fiber Ethernet application.

- **O-Ring**: O-Ring is ORing's proprietary redundant ring technology, with recovery time of less 30 milliseconds and up to 250 nodes. The O-Ring redundant ring technology can protect mission-critical application from network interruptions or temporary malfunction with its fast recover technology.
- **Open-Ring :** Open-Ring is an enhanced redundant technology that makes ORing's switches compatible with other vendor's proprietary redundant ring technologies. It enables ORing's switches to form a single ring with other vendor's switch. In cases where the ring is setup using proprietary technology, ORing offers a compatibility service where ORing can make its switches compatible with your particular network requirements.

- **O-Chain :** O-Chain is the revolutionary network redundancy technology that provides the add-on network redundancy topology for any backbone network, O-Chain allows multiple redundant network rings of different redundancy protocols to join and function together as a larger and more robust compound network topology. O-Chain providing ease-of-use while maximizing fault-recovery swiftness, flexibility, compatibility, and cost-effectiveness in one set of network redundancy topology.
- **MRP***NOTE : Media Redundancy Protocol (MRP) is a data network protocol standardized by the IEC 62439-2. It allows rings of Ethernet switches to overcome any single failure with recovery time much faster than achievable with Spanning Tree Protocol.
- IP-based Bandwidth Management : The switch provide advanced IP-based bandwidth management which can limit the maximum bandwidth for each IP device. User can configure IP camera and NVR with more bandwidth and limit other device bandwidth.
- Application-Based QoS: The switch also support application-based QoS. Application-based QoS can set highest priority for data stream according to TCP/UDP port number.
- Device Binding Function : ORing special Device Binding function can only permit allowed IP address with MAC address to access the network. Hacker cannot access the IP surveillance network without permission. It can avoid hacker from stealing video privacy data and attacking IP camera, NVR and controllers.
- Advanced DOS/DDOS Auto Prevention : The switch also provided advanced DOS/DDOS auto prevention. If there is any IP flow become big in short time, the switch will lock the source IP address for certain time to prevent the attack. It's hardware based prevention so it can prevent DOS/DDOS attack immediately and completely.
- IEEE 1588v2 Technology : The IEEE 1588v2 technology can fulfill precision time synchronization requirements for protection and control applications.
- Modbus TCP : This is a Modbus variant used for communications over TCP/IP networks.
- IEEE 802.3az Energy-Efficient Ethernet : This is a set of enhancements to the twisted-pair and backplane Ethernet family of networking standards that will allow for less power consumption during periods of low data activity. The intention was to reduce power consumption by 50% or more.



Open-Vision

000

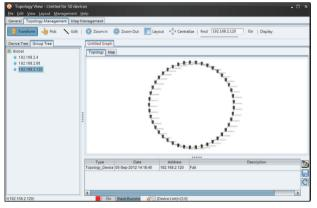
ORing's switches are intelligent switches. Different from other traditional redundant switches, ORing provides a set of Windows utility (Open-Vision v3.0) for user to manage and monitor all of industrial Ethernet switches on the industrial network.

Task Settings Help		<u>File Tool H</u>
Sot Devices By: Model	And Logon Refer hash Product Prod Product Product	Group Global
III III IIII IIII IIII IIIIIIIIII	- Control - Contrel - Control - Control - Control - Control - Control - Control	
		Host (120)

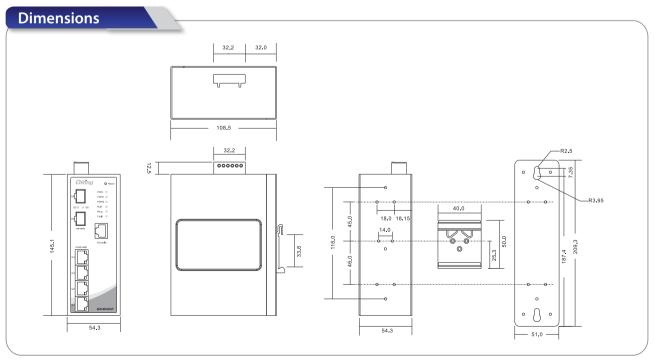
roup	Monitor	Merrana						
Global	Statua	Name	Description	Success Times	Eailure Times	Reference	Last Test Time	
	0	192,168,2,1	o cran poon	2	0	1	2012/09/05 14:30:09	
		192 168.2.2		0	2	1	2012/09/05 14:30:09	
		192,168,2,3		0	2	1	2012/09/05 14:30:09	
	0	192.168.2.4		2	0	1	2012/09/05 14:30:09	
		192,168,2,5		0	2	1	2012/09/05 14:30:13	
		192.168.2.6		2	0	1	2012/09/05 14:30:13	
	•	192 168 2.7		2	0	1	2012/09/05 14:30:13	
		192.168.2.8		0	2	1	2012/09/05 14:30:14	
		192.168.2.9		0	2	1	2012/09/05 14:30:14	
	0	192.168.2.10		2	0	1	2012/09/05 14:30:14	
		192.168.2.11		0	2	1	2012/09/05 14:30:14	
	0	192.168.2.12		2	0	1	2012/09/05 14:30:14	
		192.168.2.13		0	2	1	2012/09/05 14:30:18	
		192.168.2.14		0	2	1	2012/09/05 14:30:18	
	0	192.168.2.15		2	0	1	2012/09/05 14:30:18	
	0	192.168.2.16		2	0	1	2012/09/05 14:30:19	
		192.168.2.17		2	0	1	2012/09/05 14:30:19	
	0	192.168.2.18		2	0	1	2012/09/05 14:30:19	
	0	192.168.2.19		2	0	1	2012/09/05 14:30:19	
		192.168.2.20		0	2	1	2012/09/05 14:30:20	
		192.168.2.21		0	2	1	2012/09/05 14:30:24	
		192.168.2.22		0	2	1	2012/09/05 14:30:24	
		192.168.2.23		0	2	1	2012/09/05 14:30:24	
		192.168.2.24		0	2	1	2012/09/05 14:30:24	
		192.168.2.25		0	2	1	2012/09/05 14:30:24	
		192,168,2,26		0	2	1	2012/09/05 14:30:24	

Commander

Host Monitor



Topology View



(Unit=mm)

Industrial

Industrial

Industrial

Industrial Wireless

Industrial Cellular

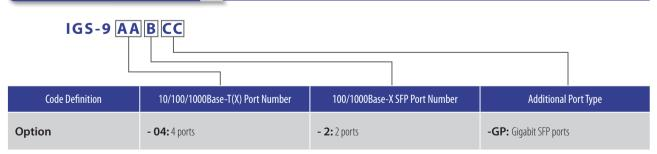
Specifications

ORing Switch Model	IGS-9042GP	Ethernet Switch
Physical Ports		vitch
10/100/1000Base-T(X) Ports in RJ45 Auto MDI/MDIX	4	
100/1000Base-X with SFP port	2	2 :
Technology		Media Co
Ethernet Standards	IEEE 802.3 for 10Base-T IEEE 802.3u for 100Base-TX and 100Base-FX IEEE 802.3ab for 1000Base-T IEEE 802.3z for 1000Base-X IEEE 802.3x for Flow control IEEE 802.3ad for LACP (Link Aggregation Control Protocol) IEEE 802.1p for COS (Class of Service) IEEE 802.1v for VLAN Tagging IEEE 802.1w for RSTP (Rapid Spanning Tree Protocol) IEEE 802.1x for MSTP (Multiple Spanning Tree Protocol) IEEE 802.1x for Authentication IEEE 802.1x for Authentication IEEE 802.1AB for LLDP (Link Layer Discovery Protocol)	a Converter Device Server
MAC Table	8K	Ver
Priority Queues	8	
Processing	Store-and-Forward	
Switch Properties	Switching latency: 7 us Switching bandwidth: 12Gbps Max. Number of Available VLANs: 4095 VLAN ID Range : VID 1 to 4094 IGMP multicast groups: 128 for each VLAN Port rate limiting: User Define	Access Point
Jumbo frame	Up to 9.6K Bytes	
Security Features	Device Binding security feature Enable/disable ports, MAC based port security Port based network access control (802.1x) VLAN (802.1Q) to segregate and secure network traffic Radius centralized password management SNMPv3 encrypted authentication and access security Https / SSH enhance network security	VPN Router
Software Features	STP/RSTP/MSTP (IEEE 802.1D/w/s) Redundant Ring (0-Ring) with recovery time less than 30ms over 250 units TOS/Diffserv supported Quality of Service (802.1p) for real-time traffic VLAN (802.1Q) with VLAN tagging IGMP Snooping IP-based bandwidth management Application-based QoS management DOS/DDOS auto prevention Port configuration, status, statistics, monitoring, security DHCP Server/Client/Relay SMTP Client Modbus TCP NTP client	M2M Gateway
Network Redundancy	O-Ring Open-Ring O-Chain MRP *NOTE MSTP (RSTP/STP compatible)	Accessories
RS-232 Serial Console Port	RS-232 in RJ45 connector with console cable. 115200bps, 8, N, 1	ies
LED indicators		
Power Indicator (PWR)	Green : Power LED x 3	Ma
Ring Master Indicator (R.M.)	Green : Indicates that the system is operating in O-Ring Master mode	Manager
O-Ring Indicator (Ring)	Green : Indicates that the system operating in O-Ring mode Green Blinking : Indicates that the Ring is broken.	Management Soft
Fault Indicator (Fault)	Amber : Indicate unexpected event occurred	t Sc

10/100/1000Base-T(X) RJ45 Port Indicator	Green for port Link/Act. Dual color LED for speed indicator : Green for 1000Mbps / Amber for 100Mbps / Off-light for 10Mbps
100/1000Base-X SFP Port Indicator	Green for port Link/Act.
Fault Contact	
Relay	Relay output to carry capacity of 1A at 24VDC
Power	
Redundant Input power	Dual DC inputs. 12~48VDC on 6-pin terminal block
Power consumption (Typ.)	8 Watts
Overload current protection	Present
Reverse Polarity Protection	Present
Physical Characteristic	
Enclosure	IP-30
Dimension (W x D x H)	54.3 (W) 108.5 (D) x 145.1 (H)mm
Weight (g)	803 g
Environmental	
Storage Temperature	-40 to 85°C (-40 to 185°F)
Operating Temperature	-40 to 75°C (-40 to 167°F)
Operating Humidity	5% to 95% Non-condensing
Regulatory approvals	
EMC	CE EMC (EN 55024, EN 55032), FCC Part 15 B
EMI	EN 55032, CISPR32, EN 61000-3-2, EN 61000-3-3, FCC Part 15 B class A
EMS	EN 55024 (IEC/EN 61000-4-2 (ESD), IEC/EN 61000-4-3 (RS),IEC/EN 61000-4-4 (EFT), IEC/EN 61000-4-5 (Surge), IEC/EN 61000-4-6 (CS), IEC/EN 61000-4-8(PFMF), IEC/EN 61000-4-11 (DIP))
Shock	IEC60068-2-27
Free Fall	IEC60068-2-31
Vibration	IEC60068-2-6
Safety	EN60950-1
MTBF	849642 hrs
Warranty	5 years

*NOTE: HW version 3.0

Ordering Information



Available	Model Name	Description			
Model	IGS-9042GP	Industrial 6-port managed Gigabit Ethernet switch with 4x10/100/1000Base-T(X) and 2x100/1000Base-X, SFP socket			
Packing List • IGS-9042GP x 1 • DIN-Rail Kit x 1 • ORing Tool CD x 1 • Wall-mount Kit x 2 • Quick Installation Guide x 1 • Console Cable x 1		Optional Accessories (Can be purchased separately) Open-Vision M500 : Powerful Network Management Windows Utility Suit, 500 IP devices SFP 100 series : 100Mbps SFP optical transceiver SFP 1G series : 16bp SFP optical transceiver DR-45 series : 45 Watts DIN-Rail power supply DR-75 series : 75 Watts DIN-Rail power supply DR-120 series : 120 Watts DIN-Rail power supply 			